					ΡI	1 11 1	RIN	IG F	IYTI	IRE SCHEDI II E						
						LUMBING FIXTURE SCHEDULE										
		WASTE		T		TO SPECIF	FICATION SEC	CTION 22 40 00 FC	DR ACCEPTABLE EQUAL MANUFACTURERS							
ID	FIXTURE		WASTE	VENT (MIN)		COLD		HOT	DETAIL/	DESCRIPTION/REMARKS						
טו		DFU	TRAP		CWFU	SIZE	HWFU	SIZE	SHEET	DESCRIPTION/NEWARKS						
<u>DW-1</u>	DISHWASHER (BY OTHERS)	2	1-1/2"	1-1/2"			1	1/2"		FIXTURE: BY OTHERS. CONNECT 1/2"HW TO UNIT WITH BALL VALVE & WATER HAMMER ARRESTOR BEHIND UNIT, ROUTE DRAIN LINE TO SINK WASTE WITH AIR GAP FITTING. COORDINATE WITH GC FOR EXACT CONNECTION REQUIREMENTS.						
<u>HB-1</u>	HOSE BIBB				3	1/2"				FIXTURE: WOODFORD MODEL 24 ANTI-SIPHON HOSE BIBB, EXPOSED COLD WATER, INTEGRAL VACUUM BREAKER, 3/4" HOSE CONNECTION.						
<u>IM-1</u>	ICE MAKER WALL BOX				0.5	1/2"				FIXTURE: GUY GRAY W9700HA WATERTIGHT RECESSED ICE MACHINE BOX, 20 GAUGE STEEL, WHITE, COLD WATER SUPPLY WITH 1/4 TURN VALVE, SWEAT CONNECTIONS, PRE-INSTALLED WATER HAMMER ARRESTOR.						
										FIXTURE: KOHLER KINGSTON K-2005 WALL MOUNTED LAVATORY SINK, WHITE VITREOUS CHINA, THREE FAUCET HOLES ON 2" CENTERS, WITH OVERFLOW, ADA COMPLIANT.						
<u>L-1</u>	LAVATORY (ADA COMPLIANT)	1	1-1/4"	1-1/2"	0.5	1/2"	0.5	1/2"	1/P900	FAUCET: CHICAGO FAUCETS 2200-4-2300-4KCP MANUAL FAUCET, SINGLE LEVER, SOLID BRASS CONSTRUCTION, CHROME FINISH, CERAMIC CARTRIDGE, 0.5 GPM AERATOR, MOUNTED ON 4" CENTERS, ADA COMPLIANT.						
										TRAP & DRAIN: PRE-WRAPPED OFFSET DRAIN & P-TRAP, WITH GRID STRAINER DRAIN.						
										STOPS & SUPPLIES: McGUIRE LOOSE KEY QUARTER TURN ANGLE STOPS WITH CHROME PLATED ESCUTCHEONS & CHROME PLATED COPPER RISER SUPPLIES.						
	LAVATORY (ADA COMPLIANT)		1-1/4"	1-1/2"	0.5	1/2"	0.5	1/2"		FIXTURE: KOHLER PENNINGTON K-2196-4N SELF-RIMMING LAVATORY SINK, VITREOUS CHINA, THREE FAUCET HOLES ON 2" CENTERS, LESS OVERFLOW, ADA COMPLIANT.						
<u>L-2</u>		1							1/P900	FAUCET: CHICAGO FAUCETS 895-317RGD1E72XKAB MANUAL FAUCET, TWO WRIST BLADE LEVERS, 3.5" GOOSENECK SPOUT, SOLID BRASS CONSTRUCTION, CHROME FINISH, CERAMIC CARTRIDGES, 0.5 GPM AERATOR, MOUNTED ON 4" CENTERS, ADA COMPLIANT.						
										TRAP & DRAIN: PRE-WRAPPED OFFSET DRAIN & P-TRAP, WITH GRID STRAINER DRAIN.						
										STOPS & SUPPLIES: McGUIRE LOOSE KEY QUARTER TURN ANGLE STOPS WITH CHROME PLATED ESCUTCHEONS & CHROME PLATED COPPER RISER SUPPLIES.						
										FIXTURE: FIELD BUILT BY GC.						
<u>MB-1</u>	MOP BASIN	3	3"	1-1/2"	2	1/2"	2	1/2"		FAUCET: CHICAGO FAUCETS SERVICE SINK FAUCET 305-RRCF WITH ROUGH CHROME FINISH, 3/4" MALE HOSE THREADED OUTLET, PAIL HOOK, ADJUSTABLE SUPPLY ARMS WITH INTEGRAL SERVICE STOPS AND LEVER HANDLES. PROVIDE WATTS MODEL 8AC NON-REMOVABLE CHROME VACUUM BREAKER.						
										TRAP & DRAIN: CAST IRON OR PVC P-TRAP.						
										ACCESSORIES: HOSE & HOSE HOLDER 65.700, & MOP HANGER 65.600.						
										FIXTURE: ELKAY LRAD2022653 LUSTERSTONE SELF-RIMMING SINK, 18 GAUGE TYPE 304 STAINLESS STEEL, THREE FAUCET HOLES ON 4" CENTERS, ADA COMPLIANT.						
<u>S-1</u>	SINK (ADA COMPLIANT)	2	1-1/2"	1-1/2"	1.5	1/2"	1.5	1/2"		FAUCET: CHICAGO FAUCETS 1100-E35-317XKABCP MANUAL FAUCET, 8" SWING SPOUT, TWO WRIST BLADE LEVERS, SOLID BRASS CONSTRUCTION, CHROME FINISH, CERAMIC CARTRIDGES, 1.5 GPM AERATOR, TWO (2) FAUCET HOLES ON 8" CENTERS, ADA COMPLIANT.						
										TRAP & DRAIN: 17 GAUGE CHROME PLATED BRASS P-TRAP, WITH GRID STRAINER DRAIN.						
										STOPS & SUPPLIES: McGUIRE LOOSE KEY QUARTER TURN ANGLE STOPS WITH CHROME PLATED ESCUTCHEONS & CHROME PLATED COPPER RISER SUPPLIES.						
										FIXTURE: KOHLER HIGHLINE K-3658, FLOOR MOUNTED WATER CLOSET, 1.28 GPF, TANK TYPE, WHITE VITREOUS CHINA, ELONGATED BOWL, ADA HEIGHT.						
<u>WC-1</u>	WATER CLOSET (ADA HEIGHT)	6	4"	2"	3	3/4"				SEAT: KOHLER LUSTRA K-4670-CA, OPEN FRONT TOILET SEAT, INJECTION MOLDED, WITH ANTI-MICROBIAL AGENT.						
										STOPS & SUPPLIES: McGUIRE H2167LK, LOOSE KEY QUARTER TURN ANGLE STOPS WITH CHROME PLATED ESCUTCHEONS & CHROME PLATED COPPER RISER SUPPLIES.						
<u>WH-1</u>	WALL HYDRANT				4	3/4"				FIXTURE: WOODFORD MODEL 67, EXTERNAL FREEZELESS WALL HYDRANT, AUTOMATIC DRAINING, INTEGRAL VACUUM BREAKER, 3/4" HOSE CONNECTION, LOOSE TEE KEY.						

	PLUMBING DRAIN & CLEANOUT SCHEDULE												
ID	FIXTURE		WASTE		DETAIL/	DESCRIPTION/REMARKS							
טו	FIXTURE	DFU	TRAP	VENT	SHEET								
<u>FD-1</u>	FLOOR DRAIN	3	3"	1-1/2"		FIXTURE: ZURN ZN508, CAST IRON BODY, 9" DIAMETER NICKEL BRONZE TOP, SEEPAGE PAN, COMBINATION MEMBRANE FLASHING CLAMP & FRAME, AND HEAVY DUTY DEEP FLANGE SLOTTED GRATE.							
<u>HD-1</u>	HUB DRAIN - AT GRADE	3	2"	1-1/2"		EXTEND HUB 2" AFF (MIN), INSTALL PIPE INCREASER ONE PIPE SIZE LARGER.							
						FINISHED AREAS WITH HARD FLOORS: ZURN ZN1400-BP, CAST IRON, ADJUSTABLE FLOOR CLEANOUT WITH NICKEL BRONZE TOP & BRONZE PLUG.							
<u>FCO</u>	FLOOR CLEANOUT					FINISHED AREAS WITH CARPETED FLOORS: ZURN ZN1400-BP-CM, CAST IRON, ADJUSTABLE FLOOR CLEANOUT WITH NICKEL BRONZE TOP & BRONZE PLUG, WITH CARPET MARKER.							
						UNFINISHED AREAS: ZURN ZN1474-N, CAST IRON BODY, HEAVY DUTY CLEANOUT HOUSING, WITH NICKEL BRONZE TOP & INTERNAL CLEANOUT.							
WCO	WALL CLEANOUT					FIXTURE: ZURN ZS1468, POLISHED STAINLESS STEEL, ROUND ACCESS COVER, SECURING SCREW & BRONZE RAISED HEX HEAD PLUG. VERIFY LENGTH OF SCREW REQUIRED WITH WALL CONSTRUCTION.							

	WATER SOFTENER SCHEDULE														
	MANUEACTURED MODEL #	E	ELECTRICAL		GPM		MAX PRESS	GRAINS CAPACITY/	RESIN TANK SIZE		SALT STORAGE		DETAIL/	DECODIDITION/DEMARKS	
ID	MANUFACTURER MODEL #	AMPS	VOLTS	PHASE	CONT	PEAK	DROP	LBS SALT	DIA	HEIGHT	DIA	HEIGHT	LBS	SHEET	DESCRIPTION/REMARKS
WS-	1 HELLENBRAND 125-32-10	FRACT	120	1	22	31	15	28,060/10	10	44	18	44	330	4/P900	1.25" METER AND VALVE, 1 CU FT OF MINERAL.

CIRCULATION PUMP SCHEDULE												
ID	MANUFACTURER MODEL #	ELECTRICAL				RPM	VFD -	DISCHARGE		DETAIL/ SHEET	DESCRIPTION/REMARKS	
		HP	AMPS	VOLTS	PHASE			GPM	HD FT	U.I.L.I		
<u>CP-1</u>	B&G NBF-9U	FRACT	0.40	120	1	2800	NO	1	8	5/P900	LEAD-FREE BRONZE CIRCULATOR, STAINLESS STEEL ACCESSORIES, NORYL IMPELLER, CERAMIC SHAFT WITH CARBON BEARINGS. INCLUDE TIMER KIT TC-1.	

	GAS WATER HEATER SCHEDULE												
ID	MANUFACTURER MODEL #	GAS CFH	GAS PRESS IN WC	RECC GPH	NERY RISE °F	TANK CAP GAL	DETAIL/ SHEET	DESCRIPTION/REMARKS					
WHR-1	HTP PHOENIX PH76-50	25-76	12	119	80	50	5/P900	TANK TYPE NATURAL GAS FIRED WATER HEATER, 97% EFFICIENT, SEALED COMBUSTION, 3 TO 1 MODULATING BURNER, 2" INTAKE AND VENT, 316L STAINLESS STEEL TANK, LCD DISPLAY. PROVIDE CONCENTRIC VENT KIT KGAVT0501CVT.					

PLUMBING LEGEND **ABBREVIATIONS** EXISTING PIPING TO BE REMOVED/DEMOLISHED EXISTING PIPING (SERVICE DESIGNATED) ABOVE FINISHED FLOOR ABOVE FINISHED GRADE SANITARY DRAIN, WASTE OR SEWER (SAN) CB CO CATCH BASIN STORM DRAIN CONDUCTOR OR SEWER CLEANOUT **GREASY WASTE** CS COLD SOFT WATER CW COLD WATER VENT (V) COLD WATER DOWNSPOUT NOZZLE 849 East Washington Ave., Ste 112 DISHWASHER **HOT WATER** HOT WATER RECIRCULATION **EXISTING** ELECTRICAL CONTRACTOR COLD SOFT WATER FLOOR CLEANOUT DOMESTIC WATER SERVICE FD FLOOR DRAIN TEE (BRANCH TO SIDE) GC GENERAL CONTRACTOR GD GARBAGE DISPOSAL TEE (BRANCH DOWN) GI GREASE TRAP/INTERCEPTOR GW **GREASY WASTE** RISER UP HOSE BIBB RISER DOWN HC HVAC CONTRACTOR HOT WATER CLEANOUT (CO) HOT WATER RECIRCULATION OR WALL CLEANOUT (WCO) FLOOR CLEANOUT (FCO) INVERT ELEVATION YARD CLEANOUT (YCO) LAVATORY DOWNSPOUT NOZZLE (DSN) **METER** UNION MOP BASIN MB MH MANHOLE FLANGE **——** FLOW NON-POTABLE COLD WATER CHECK VALVE $\overline{}$ PLUMBING CONTRACTOR HOSE BIBB (HB) OR WALL HYDRANT (WH) PRESSURE REGULATING VALVE EXISTING NEW REDUCED PRESSURE ZONE BACKFLOW PREVENTER POINT OF CONNECTION (POC) SAN SANITARY ——ф—— BALANCING VALVE ST STORM SHUT-OFF VALVE TEMPERED WATER PIPE STRAINER THERMOSTATIC MIXING VALVE FIXTURE STOP UR URINAL VALVE IN RISER VENT VENT THRU ROOF THERMOMETER DOMESTIC WATER SERVICE PRESSURE GAUGE WC WATER CLOSET WCO WALL CLEAN OUT WATER HAMMER ARRESTOR WH WALL HYDRANT WATER HAMMER ARRESTOR WATER HEATER RELIEF VALVE WASHING MACHINE UTILITY BOX WS WATER SOFTENER RPBP - REDUCED PRESSURE ZONE BACKFLOW PREVENTER YCO YARD CLEANOUT FLOOR DRAIN (FD) HUB DRAIN (HD) AREA DRAIN (AD) ROOF DRAIN (RD) OR OVERFLOW ROOF DRAIN (ORD) DEMOLITION KEYED NOTE NEW WORK KEYED NOTE REVISION KEYED NOTE TAG FOR CONTINUATION MATCH POINTS

PLUMBING SHEET INDEX

DETAILS - PLUMBING

P900

SYMBOLS, ABBREVIATIONS, AND SCHEDULES - PLUMBING FIRST FLOOR DEMOLITION PLAN - PLUMBING P200 UNDERFLOOR PLAN - PLUMBING FIRST FLOOR PLAN - PLUMBING P400 WASTE AND VENT ISOMETRICS - PLUMBING DOMESTIC WATER ISOMETRICS - PLUMBING

PROJECT PARK EDGE / PARK RIDGE EMPLOYMENT CENTER

DORSCHNER

Architecture Planning

Dorschner|Associates, Inc.

Madison, Wisconsin 53703

Phone: 608.204.0777

Fax: 608.204.0778

ENGINEERING, INC.

5525 NOBEL DRIVE

SUITE 110

MADISON, WI 53711

PH: 608.277.1728 FAX: 608.271.7046

JDR PROJECT NO. 16.0139

ISSUE

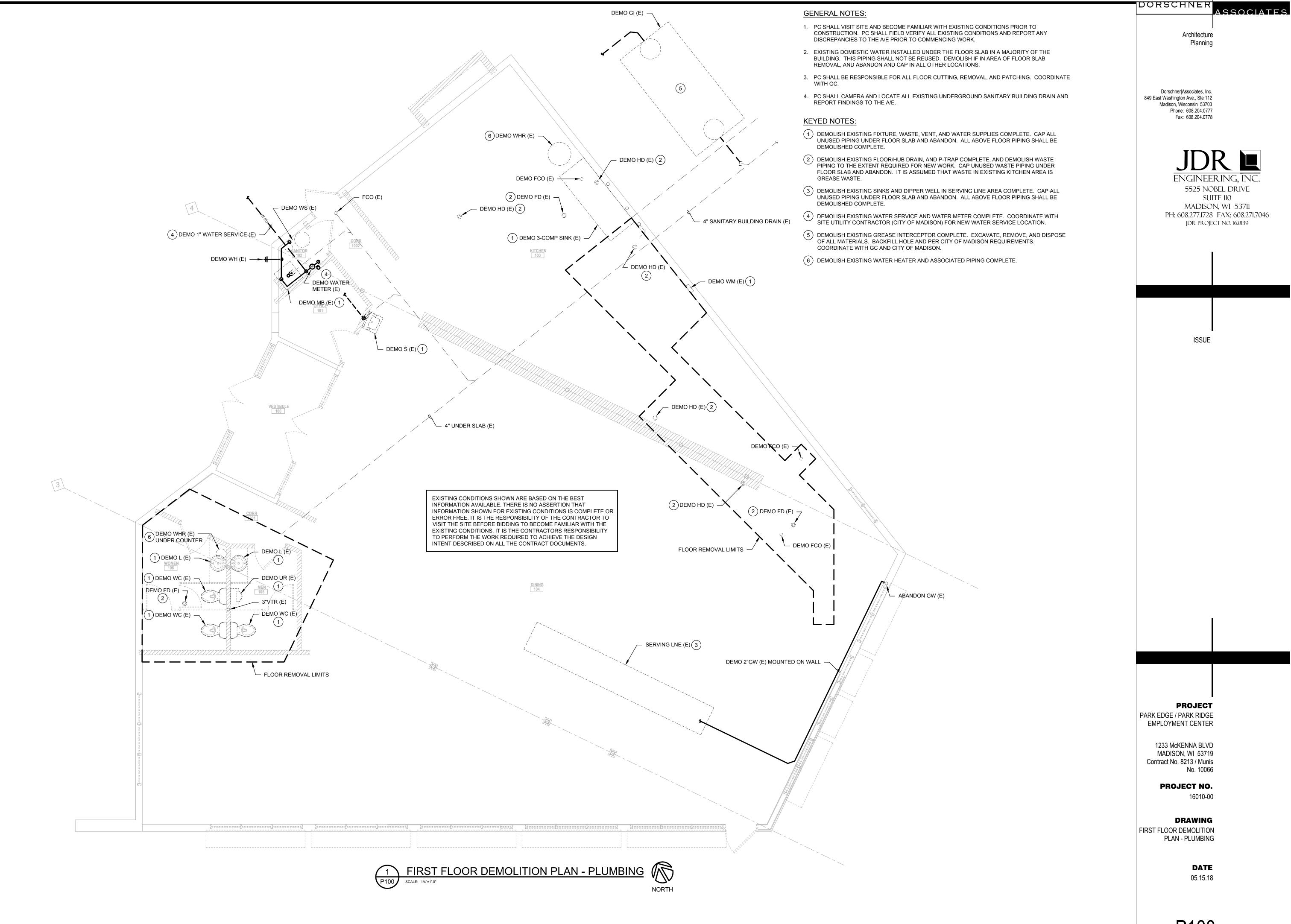
ASSOCIATES

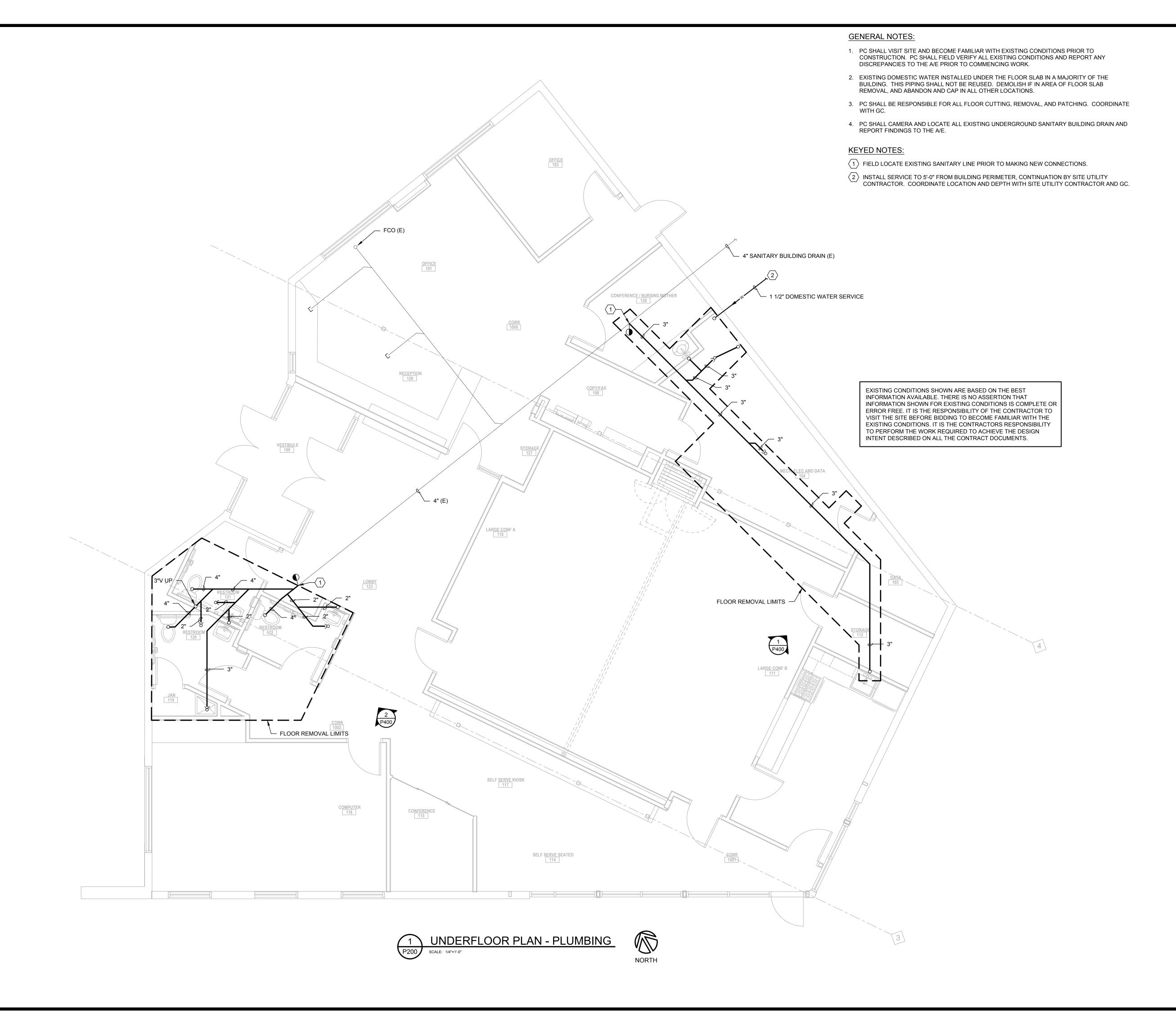
1233 McKENNA BLVD MADISON, WI 53719 Contract No. 8213 / Munis No. 10066

PROJECT NO.

DRAWING SYMBOLS, ABBREVIATIONS, AND SCHEDULES - PLUMBING

> DATE 05.15.18





DORSCHNER ASSOCIATES

Architecture Planning

Dorschner|Associates, Inc. 849 East Washington Ave., Ste 112 Madison, Wisconsin 53703 Phone: 608.204.0777 Fax: 608.204.0778

ENGINEERING, INC. 5525 NOBEL DRIVE

SUITE 110

MADISON, WI 53711

PH: 608.277.1728 FAX: 608.271.7046

JDR PROJECT NO. 16.0139

ISSUE

PROJECT
PARK EDGE / PARK RIDGE
EMPLOYMENT CENTER

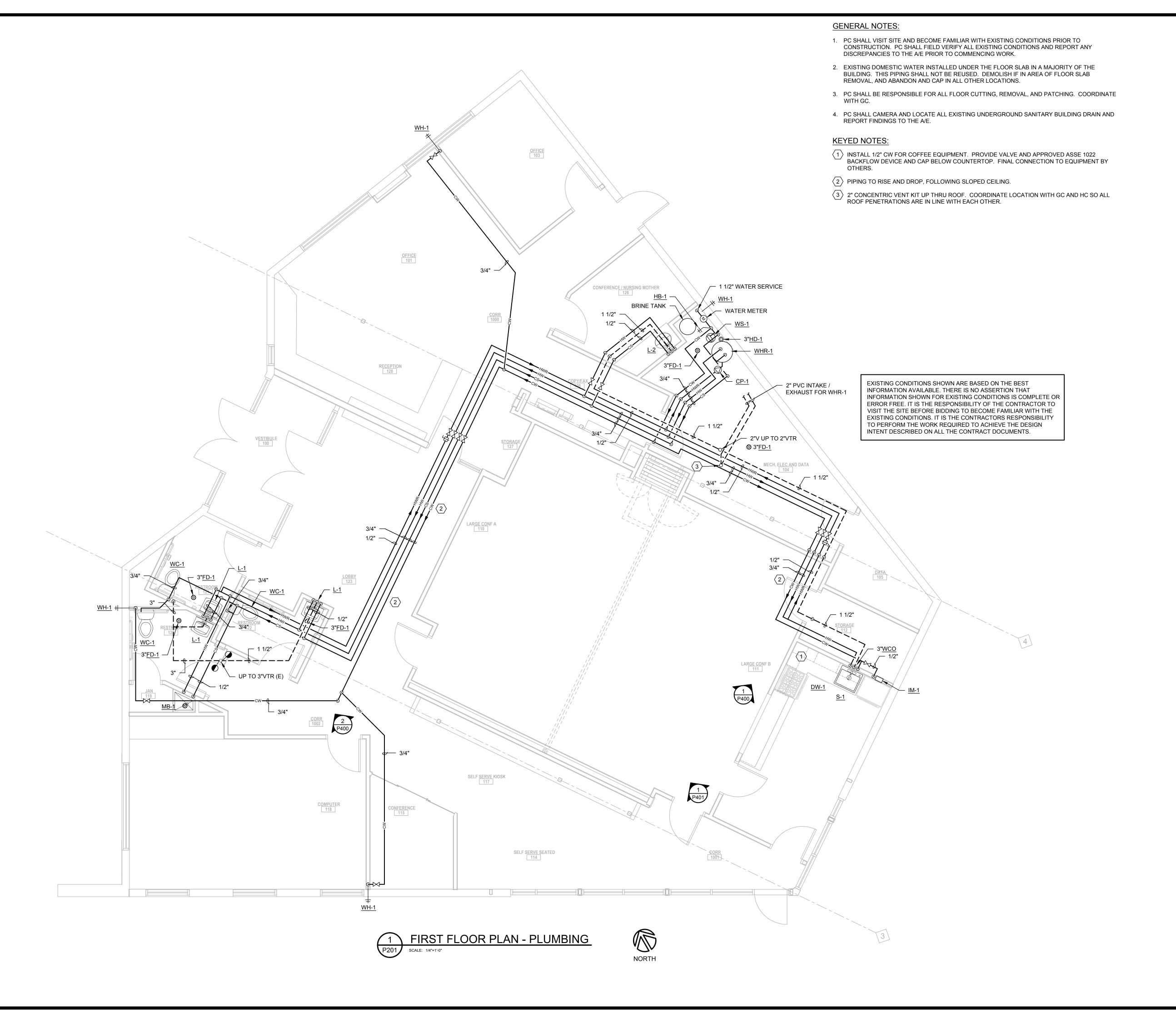
1233 McKENNA BLVD MADISON, WI 53719 Contract No. 8213 / Munis No. 10066

PROJECT NO.

DRAWINGUNDERFLOOR PLAN PLUMBING

DATE

05.15.18



DORSCHNER ASSOCIATES

Architecture Planning

Dorschner|Associates, Inc. 849 East Washington Ave., Ste 112 Madison, Wisconsin 53703 Phone: 608.204.0777 Fax: 608.204.0778

ENGINEERING, INC.
5525 NOBEL DRIVE

SUITE 110 MADISON, WI 53711 PH: 608.277.1728 FAX: 608.271.7046 JDR PROJECT NO. 16.0139

ISSUE

PROJECT
PARK EDGE / PARK RIDGE
EMPLOYMENT CENTER

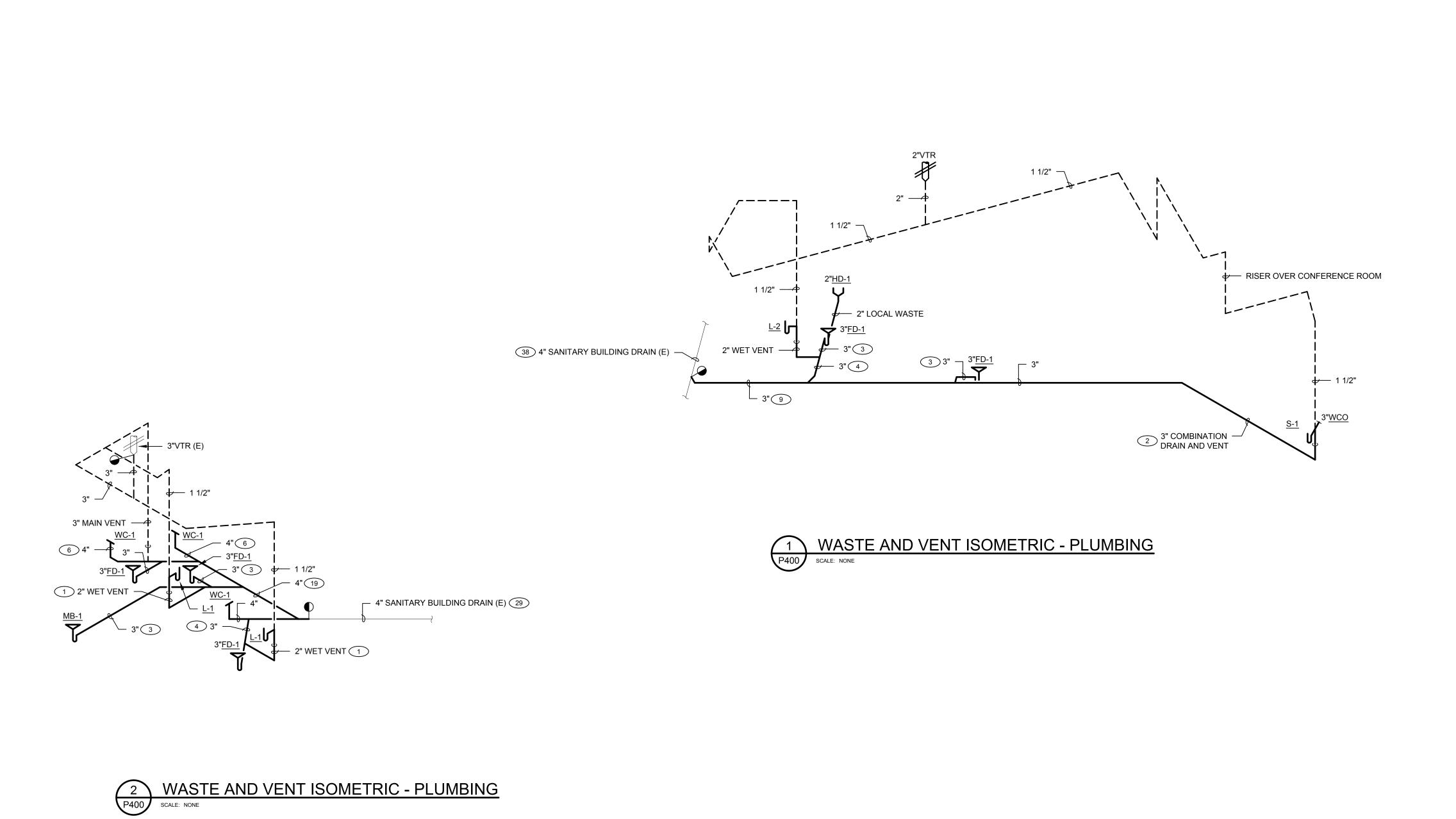
1233 McKENNA BLVD MADISON, WI 53719 Contract No. 8213 / Munis No. 10066

PROJECT NO.

DRAWING

FIRST FLOOR PLAN -PLUMBING

DATE 05.15.18



DORSCHNER

Architecture Planning

ASSOCIATES

Dorschner|Associates, Inc. 849 East Washington Ave., Ste 112 Madison, Wisconsin 53703 Phone: 608.204.0777 Fax: 608.204.0778

ENGINEERING, INC. 5525 NOBEL DRIVE

5525 NOBEL DRIVE SUITE 110 MADISON, WI 53711 PH: 608.277.1728 FAX: 608.271.7046 JDR PROJECT NO. 16.0139

ISSUE

PROJECT EDGE / PARK RIDGE

PARK EDGE / PARK RIDGE EMPLOYMENT CENTER

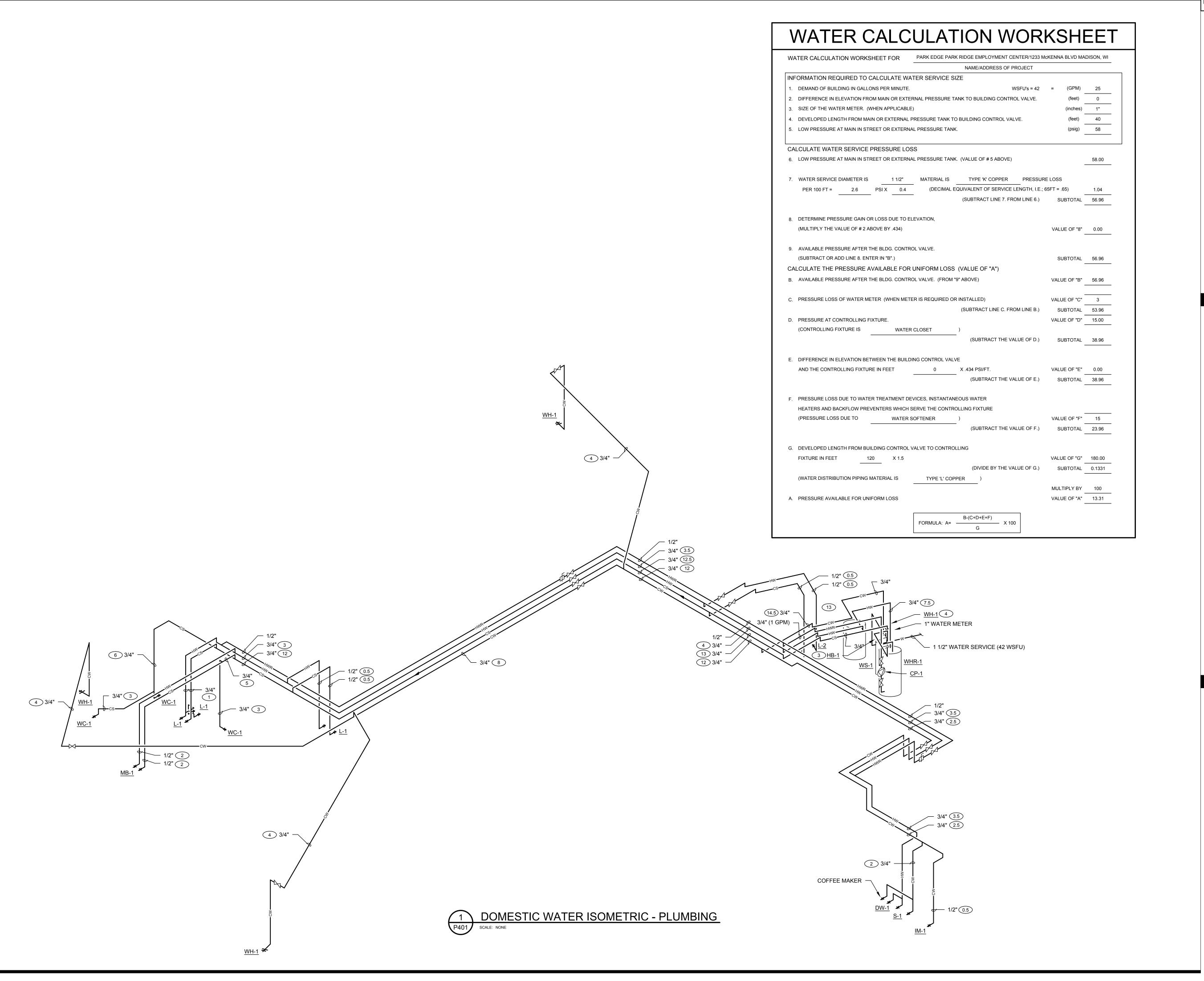
1233 McKENNA BLVD MADISON, WI 53719 Contract No. 8213 / Munis No. 10066

PROJECT NO. 16010-00

DRAWING
WASTE AND VENT
ISOMETRICS PLUMBING

DATE

05.15.18



Architecture Planning

ASSOCIATES

Dorschner|Associates, Inc. 849 East Washington Ave., Ste 112 Madison, Wisconsin 53703 Phone: 608.204.0777 Fax: 608.204.0778

ENGINEERING, INC.

5525 NOBEL DRIVE SUITE 110 MADISON, WI 53711 PH: 608.277.1728 FAX: 608.271.7046 JDR PROJECT NO. 16.0139

ISSUE

PROJECT
PARK EDGE / PARK RIDGE
EMPLOYMENT CENTER

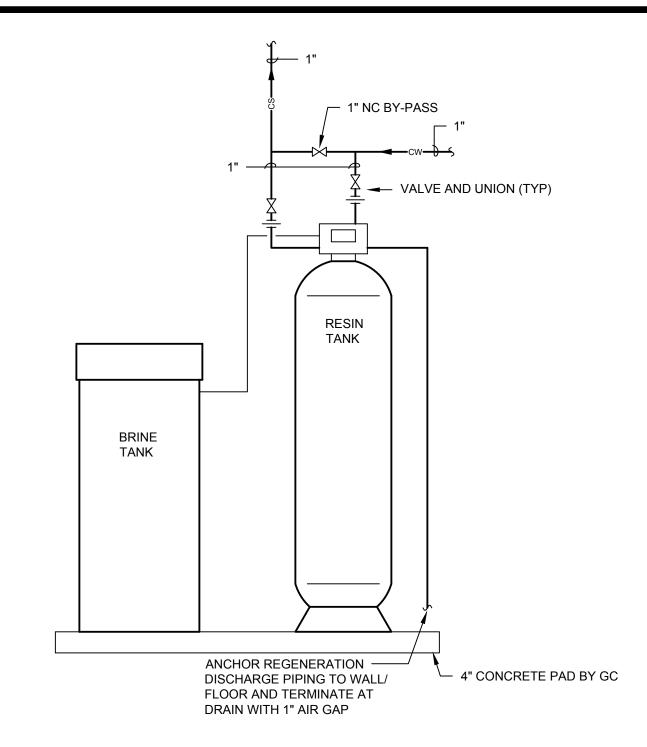
1233 McKENNA BLVD MADISON, WI 53719 Contract No. 8213 / Munis No. 10066

PROJECT NO.

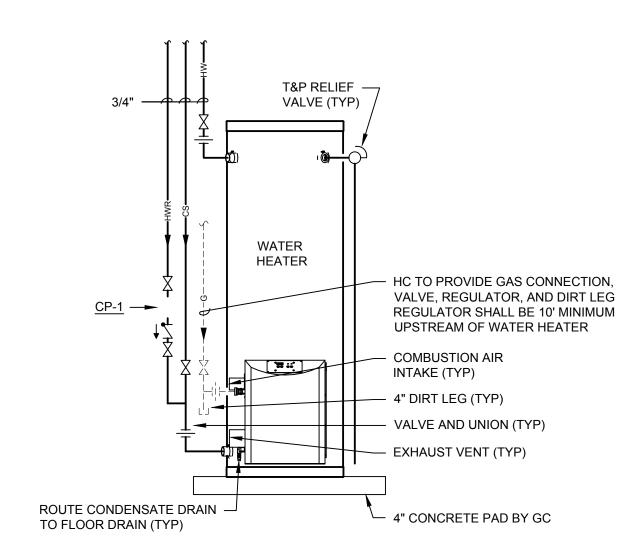
DRAWING

DOMESTIC WATER ISOMETRICS -PLUMBING

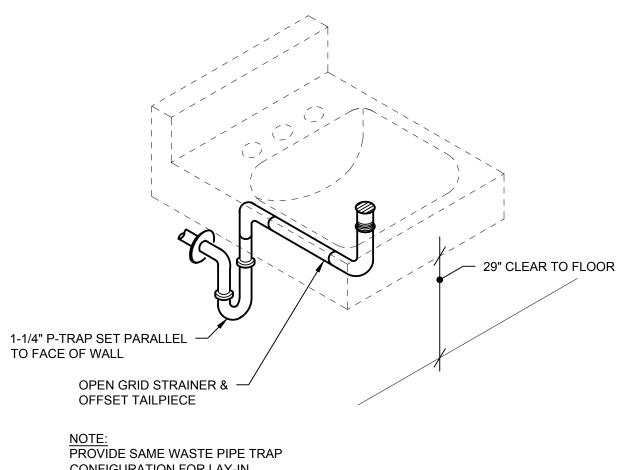
DATE 05.15.18



WATER SOFTENER DETAIL (WS-1) SCALE: NONE



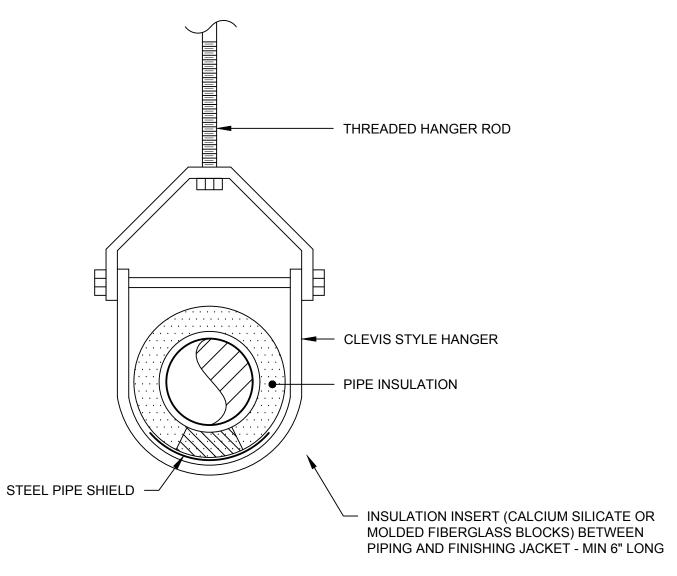
5 WATER HEATER DETAIL (WHR-1) P900 SCALE: NONE



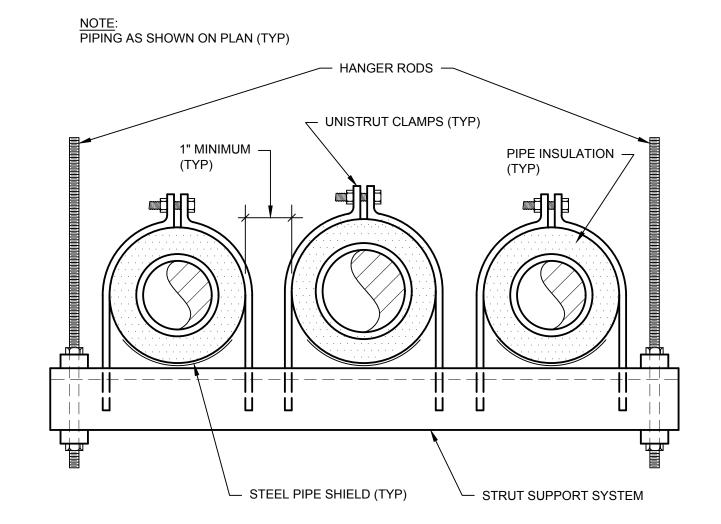
NOTE:
PROVIDE SAME WASTE PIPE TRAP
CONFIGURATION FOR LAY-IN
COUNTERTOP LAVATORIES WITH OPEN SPACE BELOW COUNTER.

BARRIER FREE LAVATORY DETAIL

P900 SCALE: NONE



SINGLE PIPE HANGER DETAIL P900 SCALE: NONE





Architecture Planning

ASSOCIATES

Dorschner|Associates, Inc. 849 East Washington Ave., Ste 112 Madison, Wisconsin 53703 Phone: 608.204.0777 Fax: 608.204.0778

DORSCHNER



5525 NOBEL DRIVE SUITE 110 MADISON, WI 53711 PH: 608.277.1728 FAX: 608.271.7046 JDR PROJECT NO. 16.0139

ISSUE

PROJECT PARK EDGE / PARK RIDGE EMPLOYMENT CENTER

1233 McKENNA BLVD MADISON, WI 53719 Contract No. 8213 / Munis No. 10066

PROJECT NO.

DRAWING DETAILS - PLUMBING

> DATE 05.15.18